

Nevi[™] Sit-to-Stand Tables

We think people should be able to sit—and stand—comfortably. Enter Nevi Sit-to-Stand Tables: height-adjustable tables that enhance your people's wellness. With the efficiently designed Nevi, you don't have to choose between getting desks or ergonomic office chairs or accessories—you can have it all. Nevi encourages regular movement between postures for better energy and productivity, and is available in refined, timeless finishes that harmonize with the entire Herman Miller portfolio.

Benefits

- Encourages movement between sitting and standing postures.
- Efficiently designed so you can acquire a sit-to-stand table and everything else you need.
- Finishes pair well with other products.

Warranty Work surface: Laminate - Lifetime; Veneer - 12-year

Base: 7-year, 3-shift

Please visit hermanmiller.com/ warranty-terms for details.

hermanmiller.com/ nevi-sit-to-stand-tables



HermanMiller

Key Features

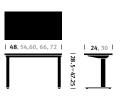


- Simple Touch Switch Allows users to adjust their table from seated to standing postures.
- 2. **Cable Management** Can be added to organize cables to help keep tidy underneath the surface.
- 3. Technology Support Nevi Tables are compatible with monitor arms, keyboard supports, and CPU Holders.
- 4. Screens Surface-attached screens provide privacy and are available in metal, laminate, and fabric.
- Storage
 Tu Pedestals, with two-inch feet
 or casters, provide a light-scaled
 storage solution and can be placed
 over Nevi's base to provide more
 leg room for user comfort.

Statement of Line Overview

Rectangular Table with C-Leg

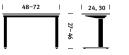
Rectangular Table with T-Leg

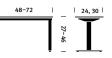




Height-Adjustable Base Kit with C-Foot Height-Adjustable Base Kit with T-Foot

1





For the full statement of line, please refer to the price book.

Images

View image library

Materials

<u>Click here</u> to see our complete materials offering for Nevi Sit-to-Stand Tables.

Sustainability

Click here to see how Nevi Sit-to-Stand Tables meet your environmental goals.

Planning Ideas

View design solutions

Design Files

View Revit families

Details

Height Range Standard Electric Extended Electric

Lifting Capacity 200lbs

Undersurface Cable Management

High-Density Cable Tray Cable Channel Cable Trough Cable Tray

Vertical Cable Management External Cable Manager Base Types

28.5"-47.25"

22.5"-48.5"

C-Leg T-Leg

Widths

Work Surface Shape Rectangle

Work Surface Finish Laminate

Work Surface Edge Square

Work Surface Dimensions Depths

24", 30"

66",72"

48", 54", 60",

© 2024 Herman Miller, Inc.